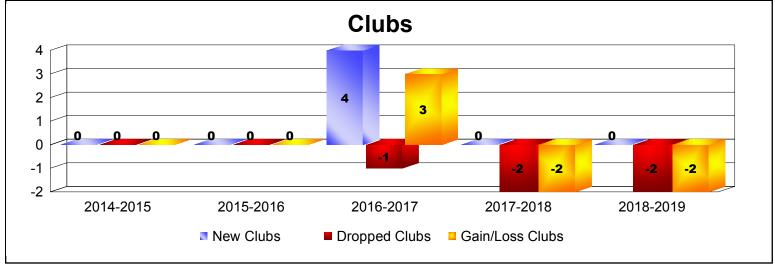
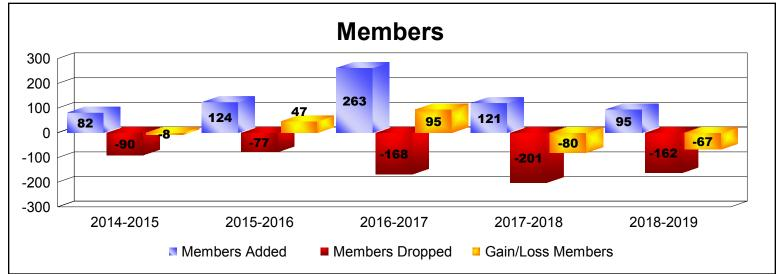
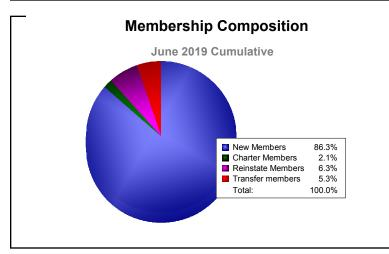
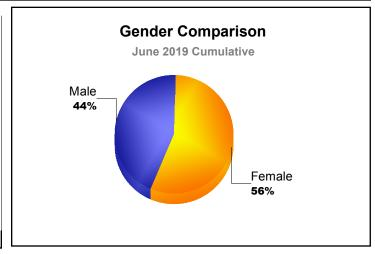
District T 1 As of June 2019 Cumulative

Year	New Clubs	Dropped Clubs	Gain/ Loss Clubs	New Members	Charter Members	Reinstate Members	Transfer Members	Total Member Added	Total Members Dropped	Gain/ Loss Members
2014-2015	0	0	0	66	2	9	5	82	-90	-8
2015-2016	0	0	0	120	0	1	3	124	-77	47
2016-2017	4	-1	3	143	107	6	7	263	-168	95
2017-2018	0	-2	-2	83	2	21	15	121	-201	-80
2018-2019	0	-2	-2	82	2	6	5	95	-162	-67
Average	1	-1	0	99	23	9	7	137	-140	-3









MBR0065 Page 1 of 1 10/3/2019 3:11:51PM